Citizen's Oversight Committee

Agenda Item 4: General Manager's Report



General Manager's Report

- Ridership Report
- Ridership Recovery
- SMART Connect Ridership
- Pathway Counts
- KRON4 Coverage
- Bike to Wherever Day
- Windsor Grand Opening!
- Questions





Average Weekday Ridership

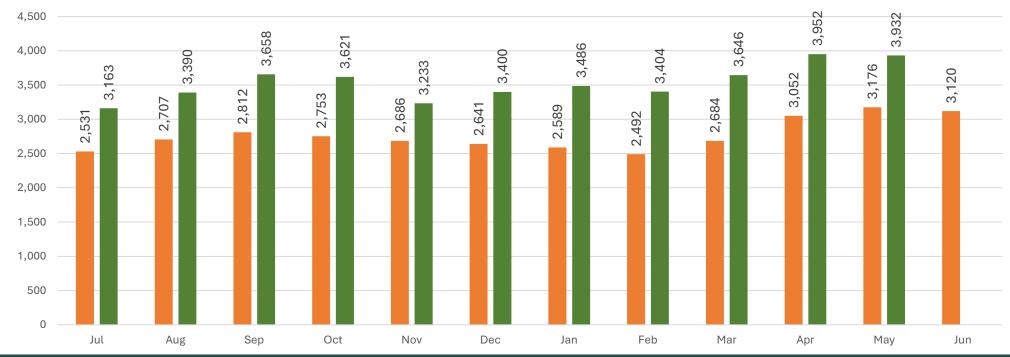
April Average Weekday ridership: 3,952

• 30% over April 2024

May Average Weekday ridership to date: 3,932

24% over May 2024



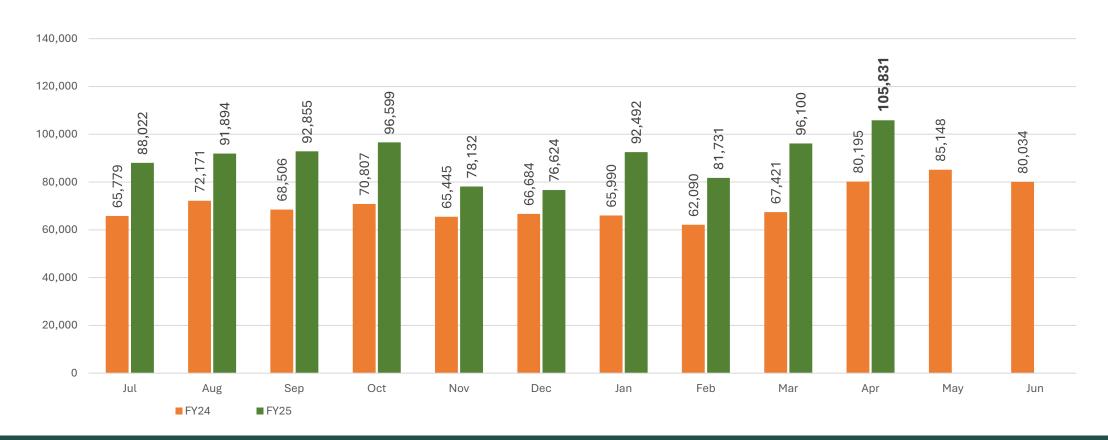


SMART Ridership (Monthly)

April ridership = 105,831

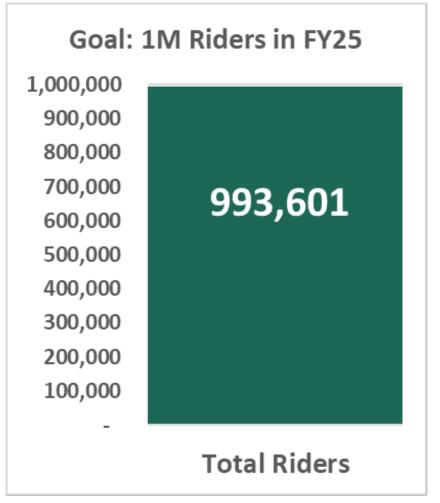
- 32% higher than April 2024
- 76% higher than April 2019 (pre-COVID)

First month over 100k riders!





SMART to 1 Million Riders (May 27, 2025)



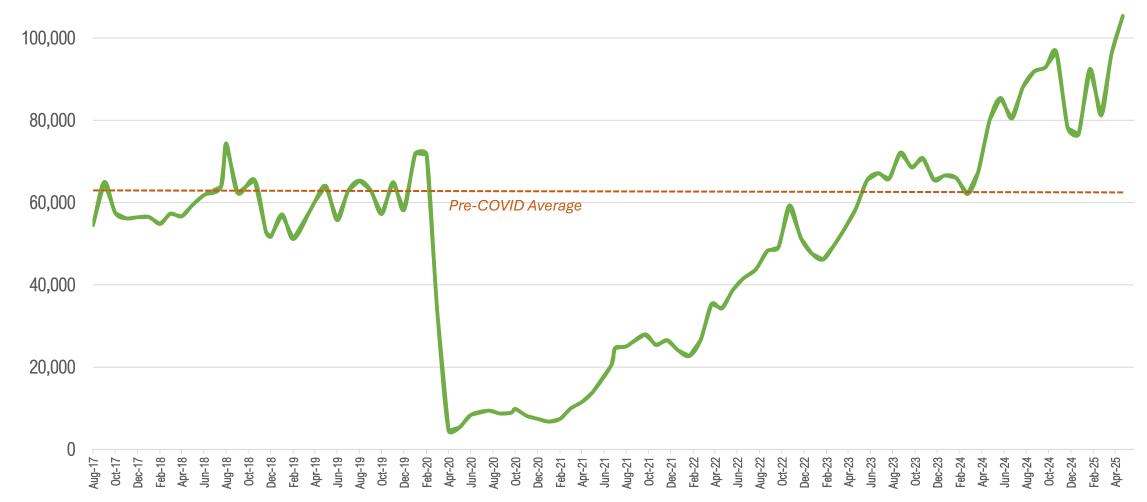




Ridership Recovery

SMART has exceeded the pre-pandemic average since May 2023 (23 months)

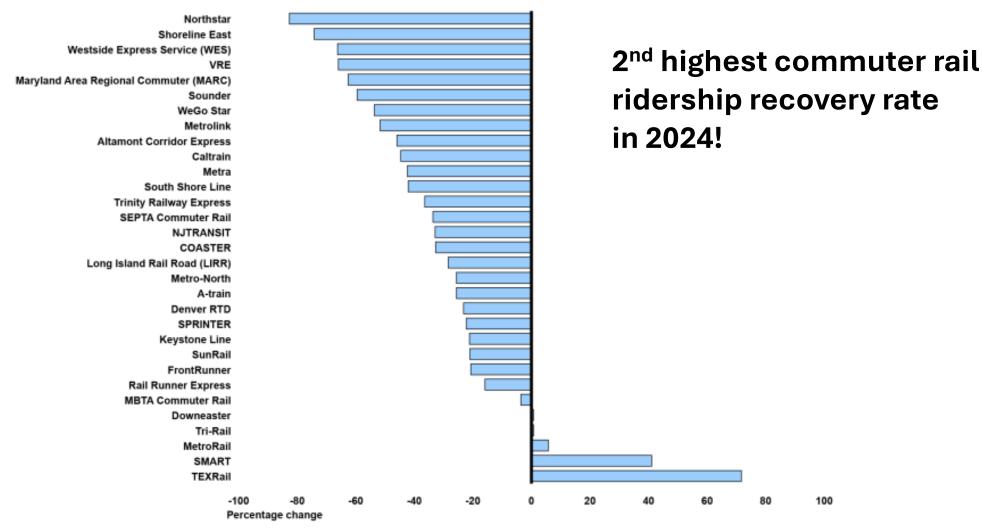
Highest ridership recovery rate in the Bay Area!





Ridership Recovery (2024)





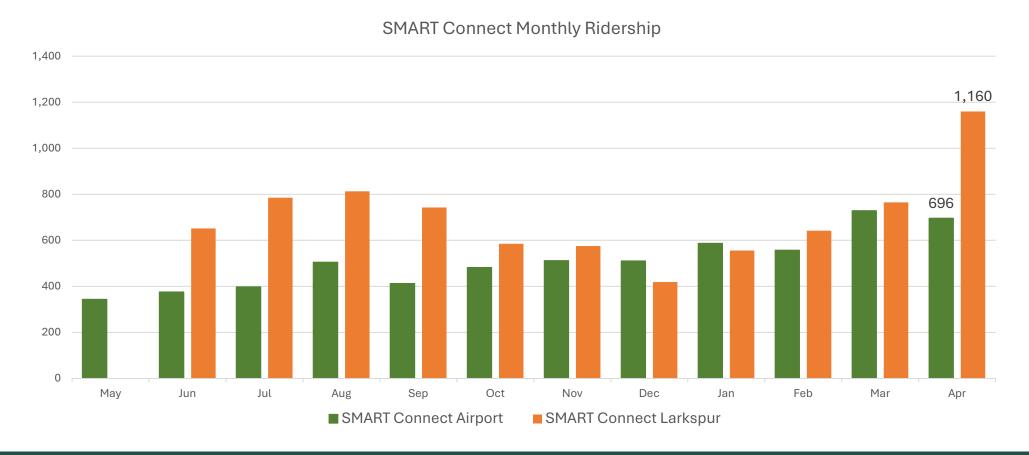
Source: GAO analysis of National Transit Database data. | GAO-25-107511



SMART Connect Ridership

April Total Connect Ridership: 1,856

• Large increase in Larkspur Connect ridership due to service expansion to 7 days

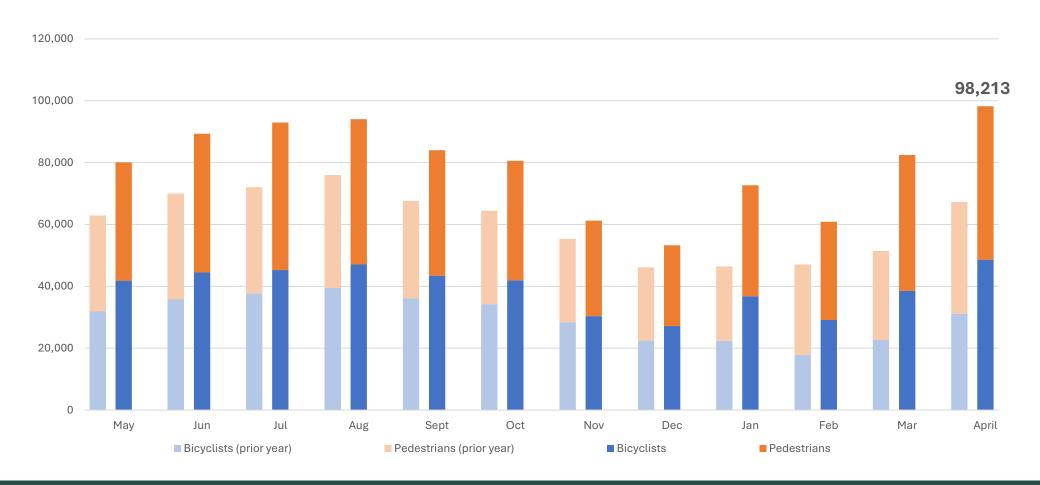




SMART Pathway Counts

May 2023-April 2025

- 14 counters
- 46% over April 2024
- New record!





KRON4 Coverage











Bike to Wherever Day

- SMART joined forces with local agencies and community partners to host Bike to Wherever Day energizer stations at Santa Rosa Downtown and Larkspur
- SMART also partnered with energizer stations at the Downtown Petaluma, Petaluma North, and Cotati stations
- All stations were well attended, with enthusiastic participation from cyclists of all ages.







Windsor Grand Opening

- Pre-Revenue testing underway
- Revenue Service tentatively planned to begin this Saturday, May 31st
- Grand Opening Celebration on Friday, June 13th at 1:45pm
- RSVP on our website: <u>www.sonomamarintrain.org/windsor</u>





Questions?





www.sonomamarintrain.org



Customer Service:

CustomerService@sonomamarintrain.org (707) 794-3330

